INNOVATION LEADS TO VALUE




SWE 90UF-2PB MINI EXCAVATOR

Total weight: 9.6t

Engine power: 46.2kW/2200rpm

Bucket capacity: 0.26m³

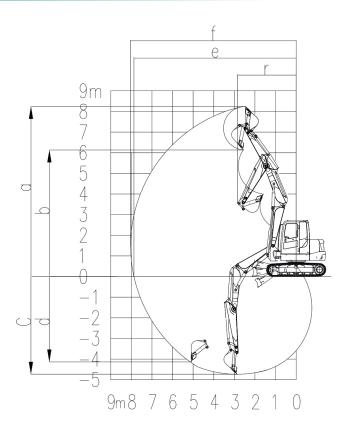


- It is a multi-functional tail-less construction equipment with excellent appearance and flexible deflection and tail-less construction performance, improving construction efficiency in small spaces.
- The new comfortable cabin is upgraded with intelligent control devices, one-key start function, and 7-inch touch screen, and the equipment information could be known at any time.
- Electric proportional handle is provided to control auxiliary tools more accurately. The flow of auxiliary tools could be adjusted for more
 applications with better coordinated operations.
- The covered parts could be opened widely and the platform edges could be removed to facilitate internal inspection and maintenance.
- The two-section moving arm could move in a large range with multi-functional tools for construction under different working conditions.

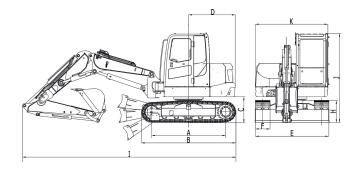
TECHNICAL Parameters

SWE 90UF-2PB

Parameters and performance of the main machine									
Dimension (L×W×H)		mm	6535x2270x2735						
Operating weight		t	9.6						
Standard bucket capacity		m³	0.26						
Bucket digging force		kN	63.5						
Arm digging force		kN	38						
Max. drawbar pull		kN	71						
Travel speed (Max/Min)		km/h	4.7/2.7						
Gradeability		%	70						
Ground pressure		kPa	41.2						
Slewing speed		rpm	10						
Engine	Brand		YANMAR						
	Model		4TNV98C-SSU(Euro V/ US IV)						
	Max. torque	N.m/rpm	241/1430						
	Displacement	L	3.3						
	Power/Rotation speed	kw/rpm	46.2/2200						
Fuel tank capacity		L	120						
	Туре		1 variable plunger pump						
Primary pump	Flow rate	L/min	158.4						
Pressure of main relief valve		MPa	28						
Hydraulic oil tank capacity		L	80						



	Working range								
	Boom length	mm	1950+2050						
	Arm length	mm	2100						
а	Max. digging height	mm	8240						
b	Max. dumping height	mm	6135						
C	Max. digging depth	mm	4735						
d	Max. vertical digging depth	mm	4140						
е	Max. digging reach	mm	8035						
f	Max. digging reach at ground level	mm	7875						
g	Max. lift height of the dozer blade	mm	450						
h	Max. digging depth of dozer blade	mm	485						
r	Min. swing radius	mm	2840						



Outline dimensions										
A	Length to center of rollers	mm	2270	G	Chassis ground clearance	mm	400			
В	Total track lenght	mm	2900	Н	Track height	mm	678			
С	Counterweight clearance	mm	800	I	Total length	mm	6535			
D	Platform tail slewing radius	mm	1430	J	Max. height of cab	mm	2735			
E	Track width	mm	2250	K	Uppercarriage width	mm	2220			
F	Track shoe width	mm	450							

• The above parameters may be different due to product upgrading.

